

#### 208-600 Volt

Standby

#### 60 Hz / 1800 RPM

### 200 kWe

**BSVD200KWS** 

### Ratings

	240V	208V	240V	480 <b>V</b>	600V
Phase	1	3	3	3	3
PF	1.0	0.8	0.8	0.8	0.8
Hz	60	60	60	60	60
Generator Model	432CSL6210	431CSL6206	431CSL6206	431CSL6206	431PSL6243
Connection	12 LEAD ZIG-ZAG	12 LEAD WYE	12 LEAD DELTA	12 LEAD WYE	4 LEAD WYE
Standby					
kWe	200	200	200	200	200
AMPS	833	695	602	301	241
Temp Rise	130°C / 27°C	130°C / 27°C	130°C / 27°C	130°C / 27°C	130°C / 27°C

POWERDAK

**POWER PRODUCTS, LLC** 

# Standard Equipment

#### Engine

- ▶ Radiator Cooled Unit Mounted (55°C)
- Blower Fan & Fan Drive
- Starter & Alternator
- ► Oil Pump & Filter
- Oil Drain Extension w/Valve
- Governor Electronic Isochronous
- ► 24V Battery System & Cables
- Air Cleaner (Dry Single Stage)
- Flexible Fuel Connector
- ► EPA Certified Tier 3

#### Listing Certifications

- ▶ UL 2200 Listed
- ▶ cUL Listed
- CSA Certified
- ▶ Seismic Certified to IBC 2012

#### Generator

- Brushless Single Bearing
- Automatic Voltage Regulator
- ▶ ± 1% Voltage Regulation
- ► 4 Pole, Rotating Field
- ▶ 130°C Standby Temperature Rise
- ▶ 100% of Rated Load One Step
- ▶ 5% Maximum Harmonic Content
- ► NEMA MG 1, IEEE and ANSI Standards Compliance for Temperature Rise

#### Additional

- Microprocessor Based Digital Control
- ► Interface Connection Box
- ► Control Panel Mounted in NEMA 12 Enclosure
- ▶ Base Formed Steel
- ▶ Main Line Circuit Breaker Mounted & Wired
- Critical Grade Silencer Mounted
- Battery Charger 24V 5 Amp
- ► Jacket Water Heater -20°F 2000W 240V w/Isolation Valves
- Vibration Isolation Mounts
- Radiator Duct Flange (OPU Only)
- Single Source Supplier
- > 2YR / 2000HR Standby Warranty
- Standard Colors White / Tan / Gray

BSVD200KWS 200kWe



POWER PRODUCTS, LLC

### BSVD200KWS 200 kWe

## Application Data

Engine			
Manufacturer:	Volvo Penta	Displacement - Cu. In. (lit):	436 (7.15)
Model:	TAD753GE	Bore - in. (cm) x Stroke - in. (cm):	4.25 (10.8) x 5.12 (13.0)
Туре:	4-Cycle	Compression Ratio:	18.0:1
Aspiration:	Turbo Charged, CAC	Rated RPM:	1800
Cylinder Arrangement:	6 Cylinder Inline	Max HP Stby (kWm):	317 (233)

Exhaust System	Standby
Gas Temp. (Stack): °F (°C)	1,022 (550)
Gas Volume at Stack Temp: CFM (m³/min)	1,508 (42.7)
Maximum Allowable Exhaust Restriction: in. H2O (kPa)	27.7 (7.00)
Cooling System	
Ambient Capacity of Radiator: °F (°C)	131 (55.0)
Maximum Allowable Static Pressure on Rad. Exhaust: in. H2O (kPa)	0.50 (0.12)
Water Pump Flow Rate: GPM (lit/min)	78.0 (295)
Heat Rejection to Coolant: BTUM (kW)	7,450 (131)
Heat Rejection to CAC: BTUM (kW)	2,445 (43.0)
Heat Radiated to Ambient: BTUM (kW)	2,419 (42.3)
Air Requirements	
Aspirating: CFM (m³/min)	530 (15.0)
Air Flow Required for Rad. Cooled Unit: CFM (m³/min)	11,660 (330)
Air Flow Required for Heat Exchanger/Rem. Rad. CFM (m <sup>3</sup> /min)	Consult Factory For Remote Cooled Applications
Fuel Consumption	
At 100% of Power Rating: gal/hr (lit/hr)	14.9 (56.4)
At 75% of Power Rating: gal/hr (lit/hr)	11.6 (44.0)
At 50% of Power Rating: gal/hr (lit/hr)	8.29 (31.4)
Fluids Capacity	
Total Oil System: gal (lit)	8.90 (34.0)
Engine Jacket Water Capacity: gal (lit)	2.64 (10.0)
System Coolant Capacity: gal (lit)	8.98 (34.0)

<u>Deration Factors</u> Rated Power is available up to 3,280 Ft (1,000 m) at ambient temperatures to 122°F (50°C). Consult factory for site conditions above these parameters.

BSVD200KWS 200kWe



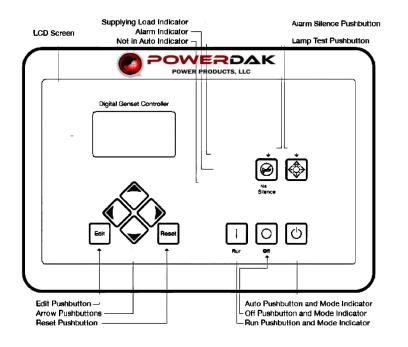
POWER PRODUCTS, LLC

### BSVD200KWS 200 kWe

# DGC-2020 Control Panel

#### Standard Features

- Digital Metering
- ► Engine Parameters
- ► Generator Protection Functions
- ► Engine Protection
- ► CAN Bus ECU Communications
- ► Windows-Based Software
- Multilingual Capability
- ▶ Remote Communications to RDP-110 Remote Annunciator
- ▶ 16 Programmable Contact Inputs
- ▶ Up to 15 Contact Outputs (7 standard)
- ▶ UL Recognized, CSA Certified, CE Approved
- ► Event Recording
- ▶ IP 54 Front Panel Rating with Integrated Gasket
- ► NFPA 110 Level 1 Compatible

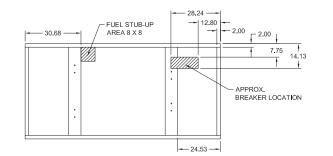


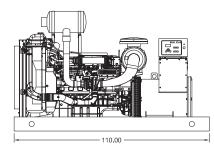
# Weights / Dimensions / Sound Data

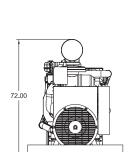
	L x W x H	Weight lbs
OPU	110 x 54 x 72 in	4,575
Level 1	130 x 54 x 74 in	5,450
Level 2	130 x 54 x 74 in	5,500
Level 3	164 x 54 x 74 in	5,800

Please allow 6-12 inches for height of exhaust stack.

	No Load	Full Load
OPU	85 dBA	87 dBA
Level 1	82 dBA	84 dBA
Level 2	76 dBA	79 dBA
Level 3	70 dBA	72 dBA







54.00

- 27.31 -

35.69

12.60

- 13.34 -

Drawings based on standard open power 480 volt standby generator. Lengths may vary with other voltages. Subject to change without notice. Sound data as measured at 23 feet (7 meters) in accordance with ISO 8528-10 at standby rating.

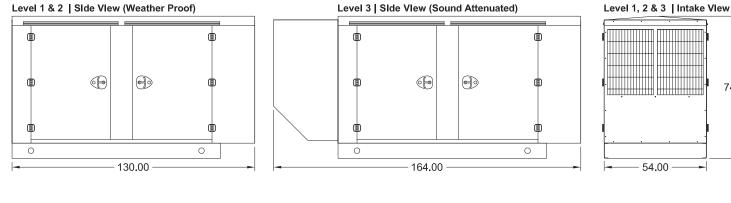
BSVD200KWS 200kWe

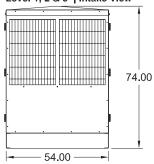




### **BSVD200KWS** 200 kWe

### Enclosures

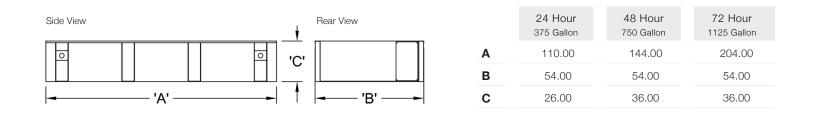




All enclosures are 150 MPH Wind Rated.

Level 2 & 3 enclosures include sound attenuation foam. Level 3 enclosure includes frontal sound & exhaust hood. \*Enclosure height does not include exhaust stack.

# Double Wall UL 142 Listed Fuel Tanks



All specification sheet dimensions are represented in inches.

All enclosures and fuel tanks are based on the standard standby unit configuration. Any deviation can change dimensions. Materials and specifications subject to change without notice.

#### Powerdak Power Products - 3350 Jet Drive, Rapid City, South Dakota 57703 - 605.341.6160 Ext 1 - Fax 605.718.9998 e-mail: dave@dakgenerator.com

